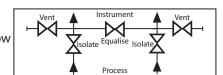
# **MODEL - V5**

# **REMOTE MOUNT (Flat Face Pipe to Pipe)** FIVE VALVE MANIFOLD 413 bar (6000 psi)





Valve Colour Coding

### **APPLICATION**

#### **Using The 5-Valve Manifold**

In normal operation the "isolate" valves are open while the "equalise" and "vent" valves are closed. This provides a differential pressure reading to the pressure gauge or transmitter.

To zero the instrument, first close both "vent" valves and the downstream "isolate" valve. Then open the "equalise" valve and adjust the zero setting on the instrument.

To remove the instrument, first close both "isolate" valves, then open the "equalise" valves to relieve pressure between the manifold and the instrument.

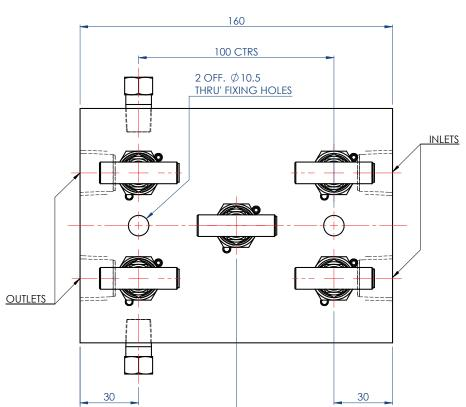
## **Calibration Options**

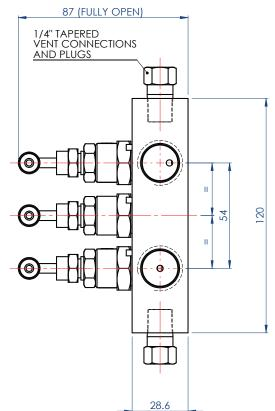
An option provided by 5-valve manifolds which is not available on 3-valve types is connecting the "vent" port to known pressure sources to check the calibration of the instrument.

Also available in a range of other materials and options (See HOW TO ORDER Data Sheet).

WEIGHT = 4.7 kg









## **STEWART-BUCHANAN GAUGES LTD**

80

Sales Office & Manufacturing Facility - 7 Garrel Road, Burnside Industrial Estate, Kilsyth, Glasgow G65 9JX, SCOTLAND Tel: +44 (0)1236 821533 | Fax: +44 (0)1236 824090 | E-mail: sales@stewarts-group.com | Web: stewarts-group.com DATA SHEET REF: V5-REV01-14

